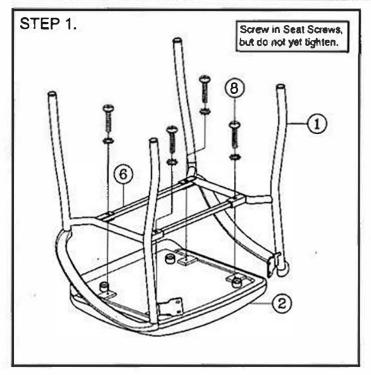
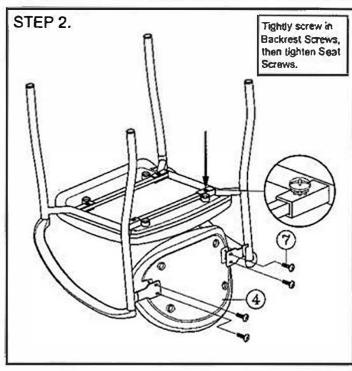
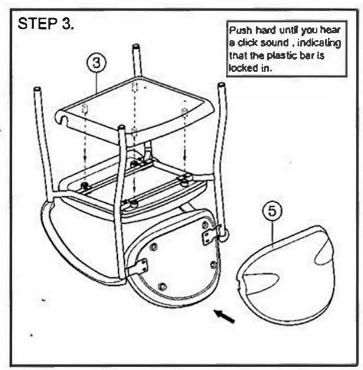
# e u Totech

# **ASSEMBLY INSTRUCTION**

		Tromoto dil itomo itomi	the carton: very an pieces series esternary.
QTY	DESCRIPTION	KEY QTY	DESCRIPTION
2	Sled Base	5 1	Back Plastic Cover
1	Seat Cushion	6 2	Steel Bar
1	Seat Plastic Cover	7 4	Backrest Screw (Short)
1	Back Cushion	8 4	Seat Screw (Longer) + Washer
֡	QTY 2 1 1	1 Seat Cushion 1 Seat Plastic Cover	QTY DESCRIPTION         KEY QTY           2 Sled Base         5 1           1 Seat Cushion         6 2           1 Seat Plastic Cover         7 4

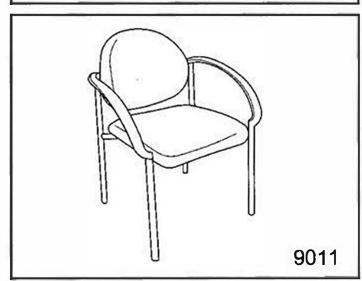






# PREVENTIVE MAINTENANCE AND WARNING!

From time to time, check to make sure screws are securely tightened. O Holes on PP shell are for convenient checking.



## PREVENTIVE MAINTENANCE AND WARNING!

- USE THIS PRODUCT ONLY FOR SEATING ONE PERSON AT A TIME.

  DO NOT USE THIS CHAIR AS A STEP STOOL, / LADDER.

  DO NOT SIT ON ANY PART OF THE CHAIR EXCEPT THE SEAT.

  DO NOT USE CHAIR ON UNEVEN FLOOR SURFACES,

  DO NOT USE CHAIR UNLESS ALL BOLTS, SCREWS AND KNOBS ARE TIGHT, AT

  LEAST EVERY SIX MONTHS, CHECK ALL BOLTS, SCREWS AND KNOBS TO BE

  SURE THEY ARE TIGHT.
- SURE THEY AND TRAIT.

  IF ANY PARTS ARE MISSING, BROKEN, DAMAGED OR WORN, STOP USE OF THE PRODUCT UNTIL REPAIRS ARE MADE USING FACTORY AUTHORIZED PARTS.

  DISPOSE OF PACKAGING PROPERLY, PLASTIC BAG IS NOT A TOY, DO NOT USE PLASTIC BAG AS HEAD COVERING. IT MAY CAUSE SUFFOCATION.

  FAILURE TO FOLLOW THESE WARNINGS COULD RESULT IN SERIOUS INJURY,

