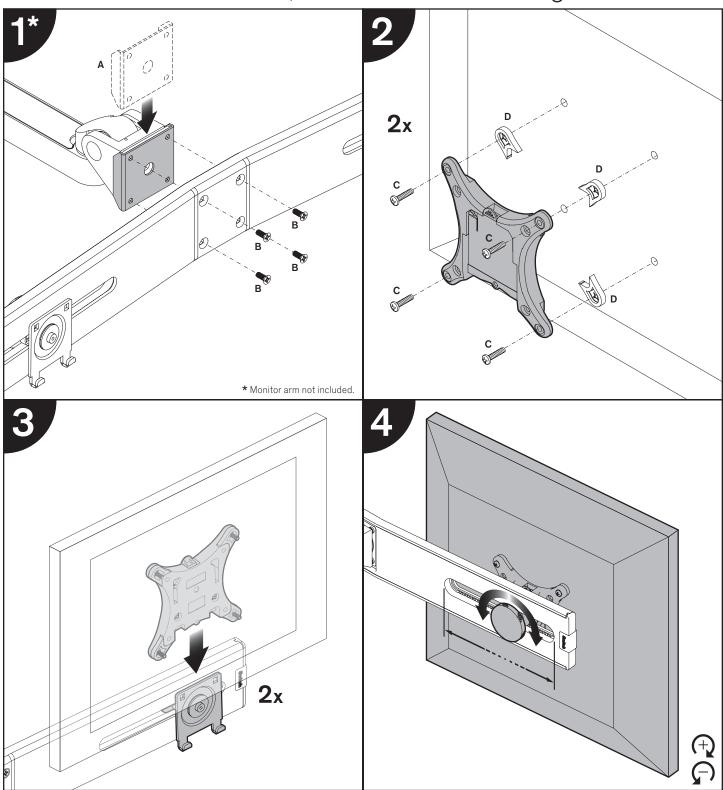


SWITCHTM

Installation Instructions | Horizontal Positioning

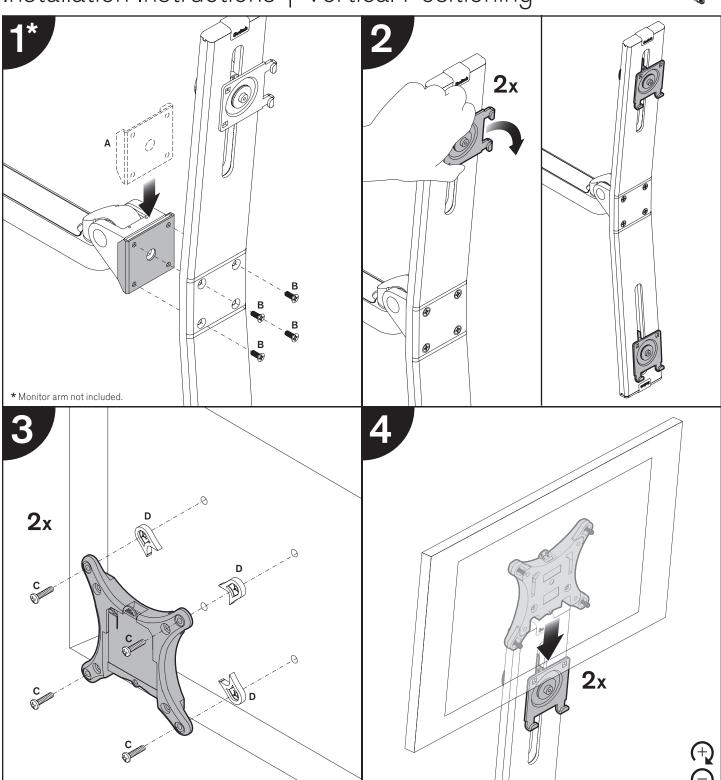


PAGE 1 OF 4



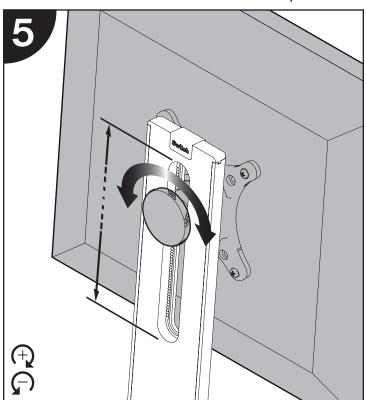
SWITCHTM







SWITCH[™] Installation Instructions | Vertical Positioning







SWITCH[™] Parts List

ITEM	DESCRIPTION / PART NO.	QUANTITY
A	Rotation Prevention Bracket 106271	1
В	10-32 x 1/2" FPhMS 709129	4
c Ominin	M4 x .7 x 18mm Screw 704917	4
D (A)	Spacer-Screw Retainer 104887	4

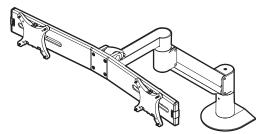


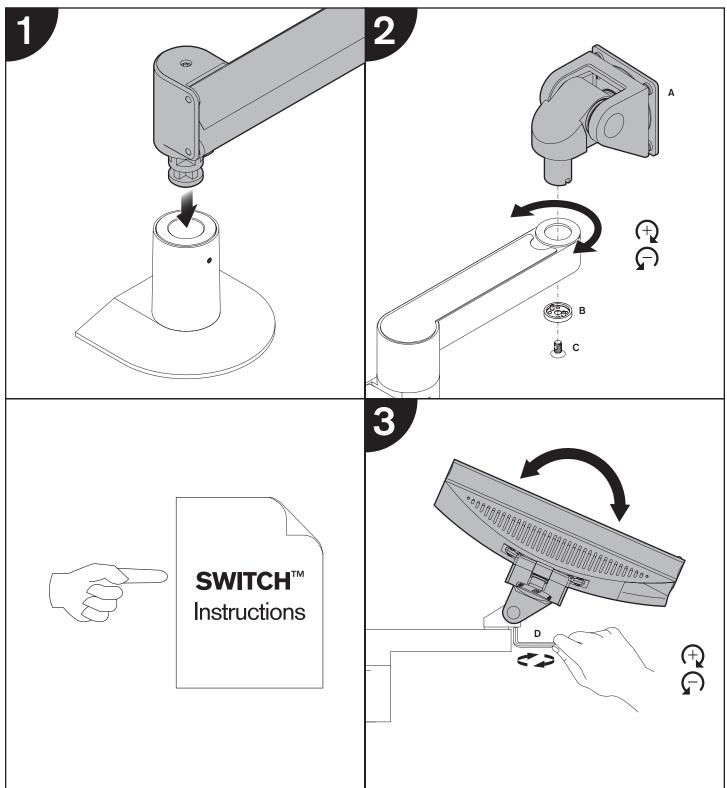
www.thehumansolution.com info@thehumansolution.com 800.531.3746



MODEL 7500-WING

Installation Instructions

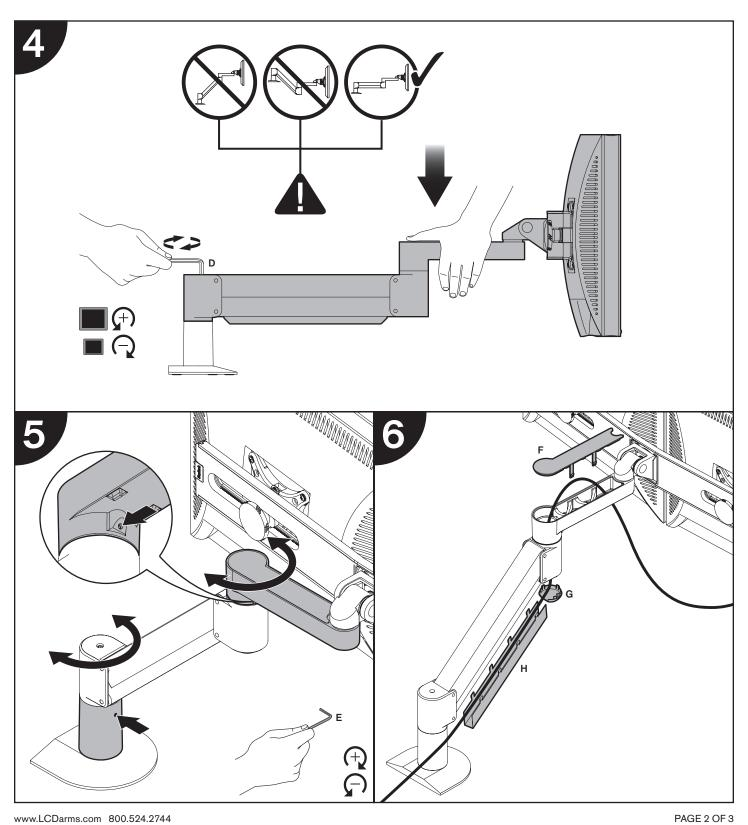




www.LCDarms.com 800.524.2744

PAGE 1 OF 3

© 2010 Innovative Office Products, Inc. P507996 REV C



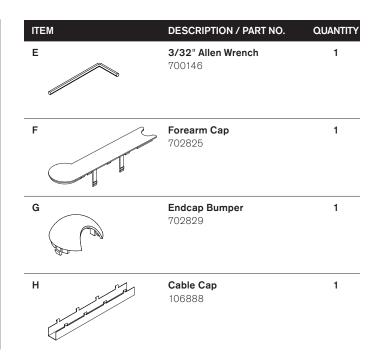
www.LCDarms.com 800.524.2744



MODEL 7500-WING

Parts List

ITEM	DESCRIPTION / PART NO. QU	JANTITY
A	Spring-Assisted Monitor Tilter 407747	1
В	Dog Washer 105189	1
c	10-32 x 3/8" FPhMS w/Lock Patch 705198	1
D	7/32" Allen Wrench 701127	1

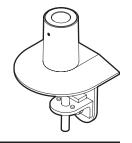


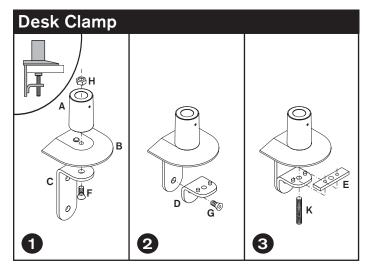
www.LCDarms.com 800.524.2744 PAGE 3 OF 3

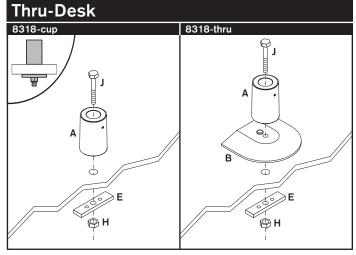


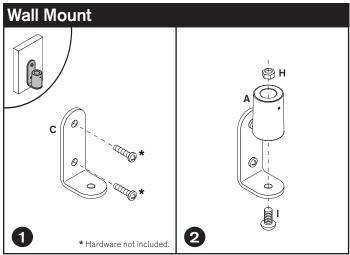
FLEXMOUNT™ 8318

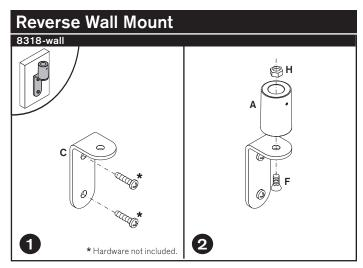
Installation Instructions

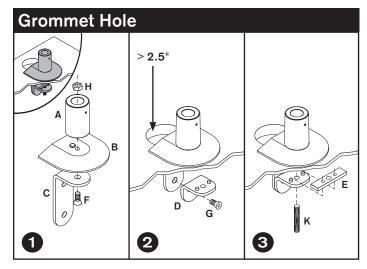


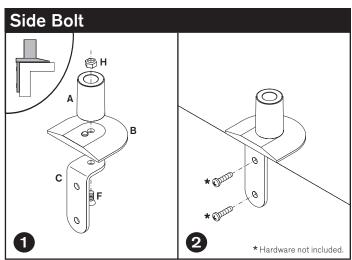












www.LCDarms.com 800.524.2744

PAGE 1 OF 2



FLEXMOUNT™ 8318

Parts List

ITEM	DESCRIPTION / PART NO.	QUANTITY
A	Mount Column 407602	1
B	Base Plate 754220	1
C O o	Large "L" Bracket 702828	1
D	Small "L" Bracket 701116	1
E	Rectangular Spacer 701544	1
F	3/8-16 x 1-1/4 " Flat Socket Cap Scre 701855	ew 1
G	3/8-16 x 7/8" Flat Socket Cap Scr 701799	ew 1

ITEM	DESCRIPTION / PART NO. (QUANTITY
Н	3/8-16 Nylon Stop Nut 701418	1
	3/8-16 x 7/8" Button Socket Cap Scree 701122	w 1
1	3/8-16 x 2-1/2" Hex Head Bolt 700268	1
K	1/2-13 x 3" Socket Set Screw 701126	1
L	7/32" Allen Wrench 701127	1
M	3/32" Allen Wrench 700146	1

www.LCDarms.com 800.524.2744 PAGE 2 OF 2