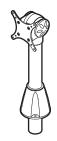
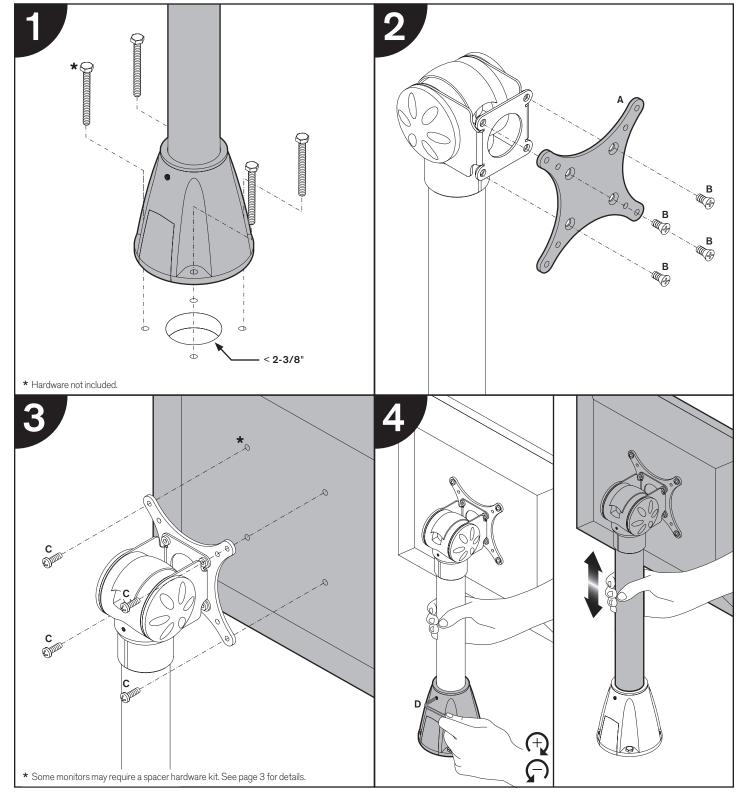
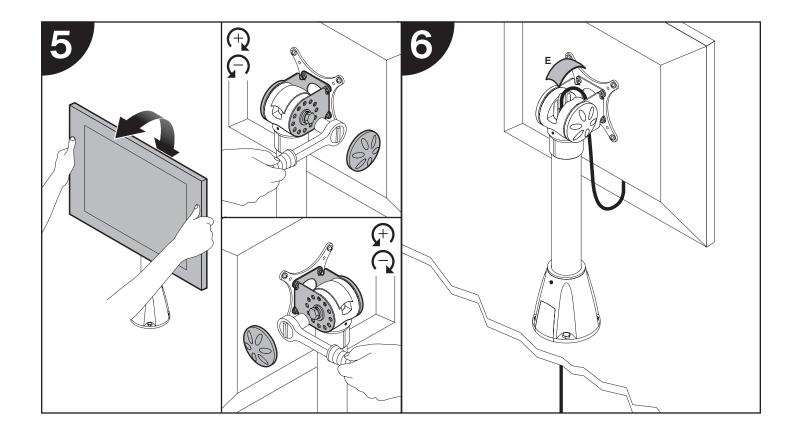


MODEL 9189 Installation Instructions











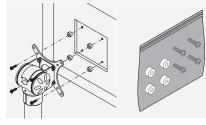
MODEL 9189

Parts List

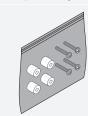
ITEM	DESCRIPTION / PART NO. QUANTITY
A	75/100mm VESA® Adapter Plate 1 105587
В	10-32 x 3/8" Phillips Flat Head Screw 1 702281 (4-pack)
c	M4 x 12mm Phillips Pan Head Screw 1 702096 (4-pack)

ITEM	DESCRIPTION / PART NO.	QUANTITY
D	3/32" Allen Wrench 700146	1
E	Tilter Cable Cover 105134	1
F	Base Cable Cover 105134	1

OPTIONAL SPACER KITS In some cases, the mounting surface on your monitor may be recessed further than permitted by VESA® standards. As a result, a spacer kit may be required.



.25" Spacer Hardware Kit
(4) .25" Spacers
(4) M4 x 18mm Phillips Pan Head Screws
Order # P404923-B



.5" Spacer Hardware Kit
(4) .5" Spacers
(4) M4 x 25mm Phillips Pan Head Screws
Order # P404923-C

available at:



800.531.3746 info@thehumansolution.com thehumansolution.com