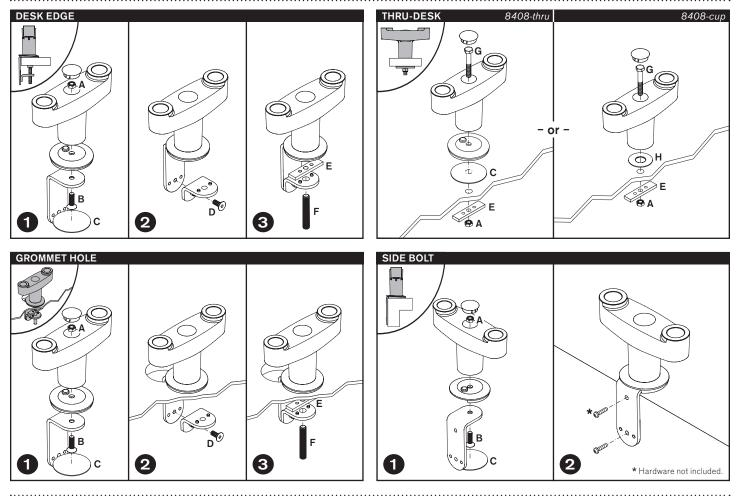


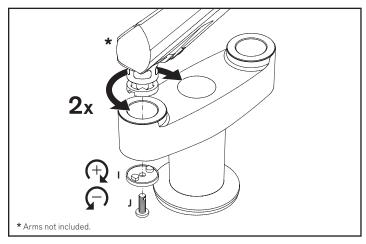
MODEL 8408 Installation Instructions



STEP 1 CHOOSE MOUNT CONFIGURATION



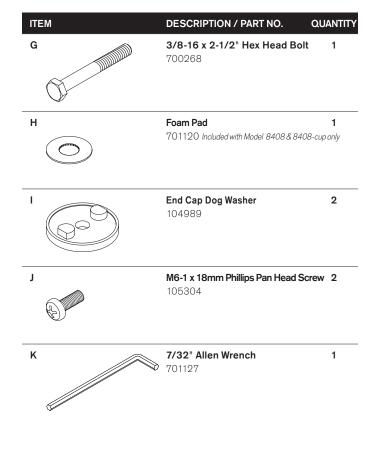
STEP 2 ADJUST ARM ROTATION FRICTION





MODEL 8408 Parts List

ITE	EM	DESCRIPTION / PART NO. QU	ANTITY
Α		3/8-16 Nylon Stop Nut 701418	1
в	() MMM	3/8-16 x 1-1/4" Flat Socket Cap Screw 701855	1
с		Foam Pad 701565 Included with Model 8408 & 8408-thre	1 u only
D	(c)	3/8-16 x 7/8" Flat Socket Cap Screw 701799	1
E		Rectangular Spacer 701544	1
F	O MARINA MARINA	1/2-13 x 3" Socket Set Screw 701126	1





www.thehumansolution.com info@thehumansolution.com 800.531.3746

PAGE 2 OF 2