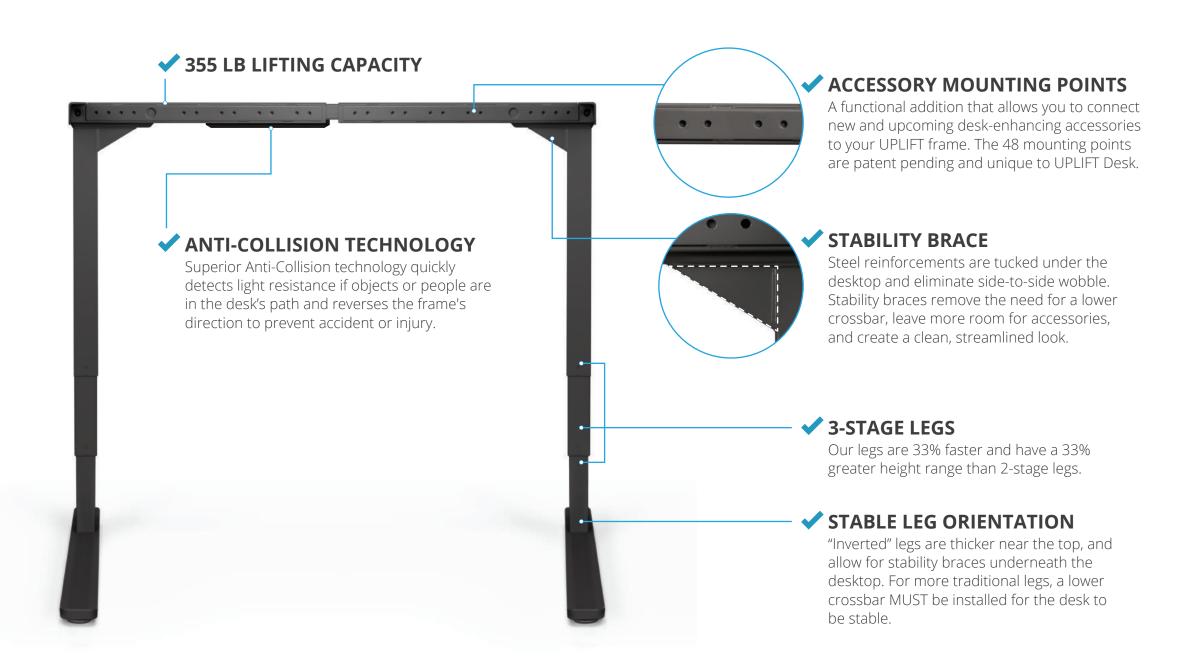
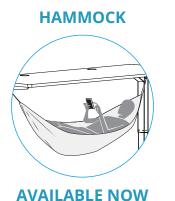
# **CHOOSING THE BEST STANDING DESK**

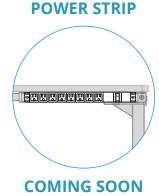
VS

# UPLIFT DESK®

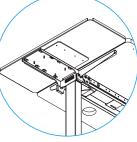


### **FRAME-MOUNTED ACCESSORIES**

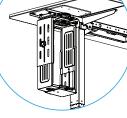




DESK EXTENSION

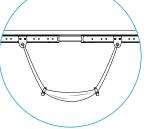


**COMING SOON** 



SIDE CPU HOLDER

FOOT HAMMOCK



COMING SOON

COMING SOON

# COMPETITORS

#### X NO ACCESSORY MOUNTING POINTS

Our patent-pending mounting points are only available on UPLIFT Desks.



### **X** NO STABILITY BRACE

Without the use of an inverted leg, stability braces are not possible. Stability must then be added by using a lower crossbar, which can look less contemporary and can intrude on your under-desk accessory space. The desk frame shown here does not have a lower crossbar or stability brace and is thus not as stable side-to-side.

#### 🗙 2-STAGE LEGS 🛛

Much slower and with a significantly smaller height range, 2-stage legs are a significant downgrade from a 3-stage design.

#### **X** UNSTABLE LEG ORIENTATION

Legs that are thinner at the top aren't compatible with stability braces. These legs require a lower crossbar to avoid side-to-side shaking, and are much less stable without one.

## FRAME-MOUNTED ACCESSORIES

**NOT POSSIBLE** 

Frame-mounted accessories are not possible. Choose UPLIFT Desk and look forward to upcoming useful accessories that make your day better!